UNITED STATES SECURITIES AND EXCHANGE COMMISSION

Washington, D.C. 20549

FORM	8-K	

CURRENT REPORT Pursuant to Section 13 or 15(d) of The Securities Exchange Act of 1934

Date of Report (Date of earliest event reported): September 14, 2017

DOVER CORPORATION

(Exact name of registrant as specified in its charter)

State of Delaware (State or other jurisdiction of incorporation) 1-4018

(Commission File Number)

53-0257888

(I.R.S. Employer Identification No.)

3005 Highland Parkway Downers Grove, Illinois 60515

(Address of Principal Executive Offices)

(630) 541-1540

(Registrant's telephone number, including area code)

wing

	ck the appropriate box below if the Form 8-K filing is intended to simultaneously satisfy the filing obligation of the registrant under any of the follow sions:
	Written communications pursuant to Rule 425 under the Securities Act (17 CFR 230.425)
	Soliciting material pursuant to Rule 14a-12 under the Exchange Act (17 CFR 240.14a-12)
	Pre-commencement communications pursuant to Rule 14d-2(b) under the Exchange Act (17 CFR 240.14d-2(b))
	Pre-commencement communications pursuant to Rule 13e-4(c) under the Exchange Act (17 CFR 240.13e-4(c))
	ate by check mark whether the registrant is an emerging growth company as defined in as defined in Rule 405 of the Securities Act of 1933 (§230.405 of chapter) or Rule 12b-2 of the Securities Exchange Act of 1934 (§240.12b-2 of this chapter).
Emei	rging growth company □

If an emerging growth company, indicate by check mark if the registrant has elected not to use the extended transition period for complying with any new or revised financial accounting standards provided pursuant to Section 13(a) of the Exchange Act. \Box

Item 7.01 Regulation FD Disclosure.

Dover Corporation (the "Company" or "Dover") will present at the Morgan Stanley Laguna Conference in Dana Point, California on Thursday, September 14, 2017 at 10:30 a.m. Pacific time. A copy of the slide presentation to be used by the Company is attached as Exhibit 99.1 to this Current Report on Form 8-K. A link to the live audio webcast of the presentation and related materials will be available on the Company's website (www.dovercorporation.com) and a replay of the webcast will be available on the website for 90 days.

The information in this report (including Exhibit 99.1) shall not be deemed to be "filed" for purposes of Section 18 of the Exchange Act of 1934, as amended (the "Exchange Act"), or otherwise subject to the liability of that Section, and shall not be incorporated by reference into any registration statement or other document filed by Dover under the Securities Act of 1933, as amended, or the Exchange Act, except as shall be expressly set forth by specific reference in such filing.

Item 9.01 Financial Statements and Exhibits.

(d) Exhibits.

99.1 Dover Corporation Presentation dated September 14, 2017.

SIGNATURES

Pursuant to the requirements of the Securities Exchange Act of 1934, the registrant has duly caused this Current Report on Form 8-K to be signed on its behalf by the undersigned hereunto duly authorized.

Date: September 14, 2017 DOVER CORPORATION

(Registrant)

By: /s/ Ivonne M. Cabrera

Ivonne M. Cabrera

Senior Vice President, General Counsel & Secretary

EXHIBIT INDEX

Number Exhibit

99.1 Dover Corporation Presentation dated September 14, 2017.



September 14, 2017

Morgan Stanley 5th Annual Laguna Conference

Bob Livingston
President & Chief Executive Officer

Forward Looking Statements

This presentation may contain "forward-looking" statements within the meaning of the Private Securities Litigation Reform Act of 1995. These statements include, but are not limited to, statements related to the potential separation of our upstream energy businesses (collectively, the Wellsite business), including any potential spin-off, sale or other strategic transaction. All statements other than statements of historical fact are statements that are, or could be deemed, "forward-looking" statements. Words such as "may," "will," "anticipates," "expects," "believes," "suggests," "plans," "should," "would," "could," and "forecast," or others of similar meaning generally identify forward-looking statements. Forward-looking statements are subject to numerous important risks, uncertainties, assumptions and other factors, some of which are beyond the company's control. These factors include, but are not limited to, uncertainties as to the structure and timing of any separation transaction and whether it will be completed, the possibility that closing conditions for a separation transaction may not be satisfied or waived, the impact of the strategic review and any separation transaction on Dover and the Wellsite business on a standalone basis if the separation is completed, and whether the strategic benefits of separation can be achieved. Other factors include those discussed in the documents Dover files from time to time with the Securities and Exchange Commission, such as its reports on Form 10-K, Form 10-Q and Form 8-K. Dover refers you to those documents for a discussion of the risks and uncertainties that could cause its actual results to differ materially from its current expectations and from the forward-looking statements made during this presentation. Any forward-looking statements made during this presentation are made only as of the date they are made and we undertake no obligation to update such statements to reflect events or circumstances occurring after the date of this presentation except as required by law.

This presentation includes certain non-GAAP financial measures about Dover's Energy segment, including Adjusted Earnings and Adjusted EBITDA. These non-GAAP financial measures should be considered only as supplemental to, and not as superior to, financial measures prepared in accordance with U.S. GAAP. Please refer to the Appendix of this presentation for definitions of non-GAAP financial measures included in this presentation and a reconciliation to the most directly comparable financial measures prepared in accordance with U.S. GAAP.

We would also direct your attention to our website, <u>dovercorporation.com</u>, where considerably more information can be found.

- DOVER

2

Our Evolution Over Past 10 Years

- Executed value-creating portfolio strategy, including strategic M&A as well as non-core divestitures
- Made organic investments to improve value-proposition for our customers through new product innovations
- Implemented significant operational improvements and enhanced margins
- Established shared services and Dover business systems across the enterprise
- Continued track record of balanced capital allocation including a strong and growing dividend

Focused portfolio on key platforms with sustainable growth runway and margin improvement potential

DOVER

Wellsite Announcement

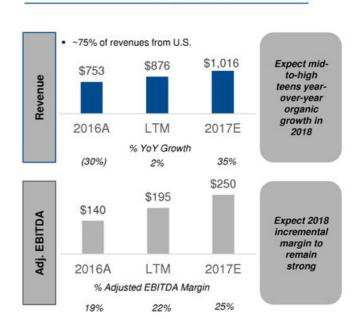
- Completed a strategic review of our portfolio
- Evaluating strategic alternatives for the separation of Dover's upstream energy businesses (together referred to as "Wellsite")
 - Wellsite includes Dover Artificial Lift, Dover Energy Automation and US Synthetic
- Range of strategic alternatives being evaluated, including a tax-free spinoff, sale, or other strategic combination
- Focused on pursuing a separation of Wellsite that creates the best longterm results for the businesses and the greatest value for shareholders
- Expect to have assessment of separation alternatives completed by the end of the year
- Dover core platform businesses are well-positioned for long-term sustainable growth and returns

DOVER

Wellsite: Artificial Lift, Automation and Drill Bit Inserts

ens 🚾 💧 Leading provider of artificial **Dover Artificial Lift** lift and production (62% of 2017E optimization solutions Wellsite Revenue) The most trusted partner in AUPCO (ACCELERATED) the industry for artificial lift WELLALER WELLALER SPIRIT **Dover Energy** Leading provider of Automation productivity tools and performance management (16% of 2017E Wellsite Revenue) Industry leader in the USSynthetic. **US Synthetic** development and (22% of 2017E production of polycrystalline Wellsite Revenue) diamond for oil & gas and mining applications

Overview and Key Brands



Financial Highlights

Wellsite is a great set of businesses that are leaders in their markets, differentiated by their technology, customer service and trusted brands

Note: See appendix for definitions and reconciliations of non-GAAP financial measures



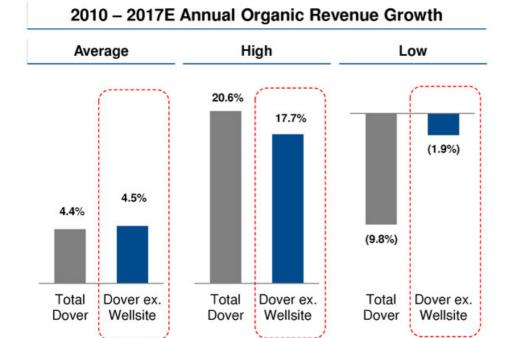
Dover Core Businesses - Positioned for Growth & Margin Expansion

		Fluids	Engineered Systems ⁽²⁾	Refrigeration & Food Equipment		
Growth Platforms		Retail Fueling Pumps	 Marking & Coding Digital Printing Vehicle Services Solid Waste Processing 	Food Service EquipmentRetail Refrigeration		
2017E Revenue		~\$2.3B	~\$2.9B	~\$1.6B		
Mid- Term Outlook	Organic Rev. Growth ⁽¹⁾	3% - 5%	4% - 5%	3% - 4%		
	3-year Margin Improvement ⁽¹⁾	300 – 400 bps	175 – 225 bps	300 – 400 bps		
Growth Drivers Margin Expansion Drivers Focus Areas for Inorganic Investment		 Multi-year EMV upgrade cycle Global industrial production 	 Consistent growth in Marking & Coding markets Global industrial production 	 Energy efficiency & productivity Changing trends in food merchandising 		
		Synergy benefits in retail fueling Consolidate manufacturing footprint	 Multiple productivity opportunities Commercial excellence 	 Multiple productivity opportunities Factory automation / Footprint consolidation 		
		Targeted pump markets	 Printing platform Selected industrial businesses 	 Food equipment 		



Represents three-year projections from year-end 2016, as previously stated by the Company in the June Investor Day.
 For presentation purposes only, includes Bearings and Compression and TWG businesses currently reported within the Energy segment.

Core Growth Platforms Over Time



- 4.5% average historical organic growth
- Without Wellsite, Dover has same strong organic growth but with lower volatility
- Dover core platforms serve end markets with attractive and predictable growth trends

DOVER

Expanding Dover Management Tools and Processes

Driving Business Improvement

Leveraging Scale

- Global sourcing
- Shared services
- India Innovation Center

Standardizing Process

- Lean/Continuous improvement
- M&A and integration
- Performance management

Developing Talent

- Development & training
- Mobility & deployment

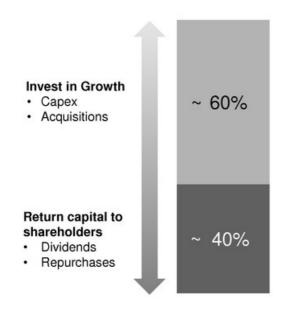
Enterprise-wide business processes to drive continuous improvement

DOVER

8

Capital Allocation

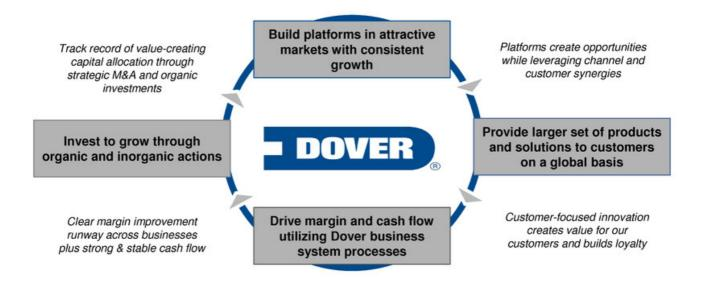
Capital Deployment (2010-17E)







Our Focus on Long-Term Value Creation



Our distinctive culture focuses on our customers thereby driving opportunities to grow and invest in our businesses, creating shareholder value

DOVER

10



- DOVER

Appendix: **Reconciliation of Wellsite Financials to Dover Energy Segment**

	Wellsite		Non-Wellsite ⁽¹⁾		Segment Eliminations ⁽²⁾		Total Dover Energy					
	2016	LTM ⁽³⁾	2017E	2016	LTM ⁽³⁾	2017E	2016	LTM (3)	2017E	(as reported) 2016	LTM (3)	2017E
Revenue	\$753	\$876	\$1,016	\$357	\$376	\$393	(\$2)	(\$3)	(\$4)	\$1,108	\$1,249	\$1,406
Earnings	\$73	\$141	\$196	\$64	\$79	\$84	(\$82)	(\$80)	(\$82)	\$55	\$139	\$198
Restructuring Expenses	15	5	0	3	1	3	(0)	(0)	0	18	7	3
Adj. Earnings	\$88	\$146	\$197	\$67	\$80	\$87	(\$82)	(\$80)	(\$82)	\$73	\$146	\$201
% Margin	12%	17%	19%	19%	21%	22%	NA	NA	NA	7%	12%	14%
Dep. & Amort. (4) (5)	\$52	\$49	\$53	\$12	\$12	\$12	\$67	\$66	\$65	\$131	\$127	\$131
Adj. EBITDA	\$140	\$195	\$250	\$79	\$93	\$99	(\$14)	(\$15)	(\$17)	\$205	\$273	\$332
% Margin	19%	22%	25%	22%	25%	25%	NA	NA	NA	18%	22%	24%

Note: Earnings represents earnings before interest and tax. Adjusted Earnings is calculated by adding back restructuring expenses to earnings. Adjusted EBITDA is calculated by adding back depreciation and amortization expense and restructuring charges to earnings, which is the most directly comparable GAAP measure. We do not present segment net income because corporate expenses are not allocated at a segment level. Totals may be impacted due to rounding.



Includes Bearings and Compression and TWG businesses currently reported within the Energy segment
 Includes segment eliminations, segment overhead expenses and acquisition-related amortization expenses, as applicable
 Last twelve months as of June 30, 2017
 D&A for Wellsite includes depreciation of \$13M, \$13M, and an estimate of \$15M in 2016, LTM and 2017E, respectively, for assets used in customer leasing programs
 Includes amortization of acquisition-related intangibles in Segment Eliminations